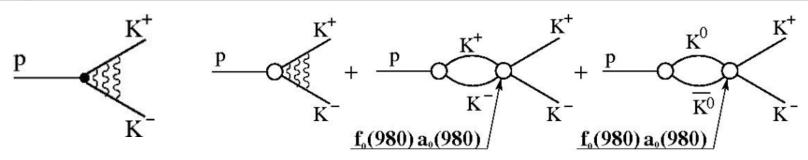


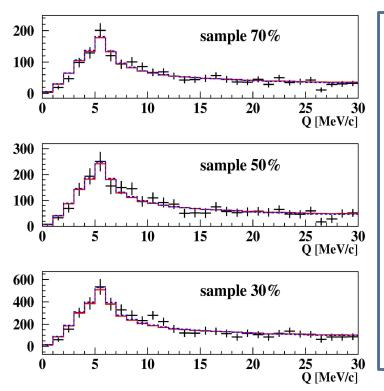
SPSC - October 2020

L. Nemenov on behalf of the DIRAC Collaboration

K+K- production and detection with DIRAC



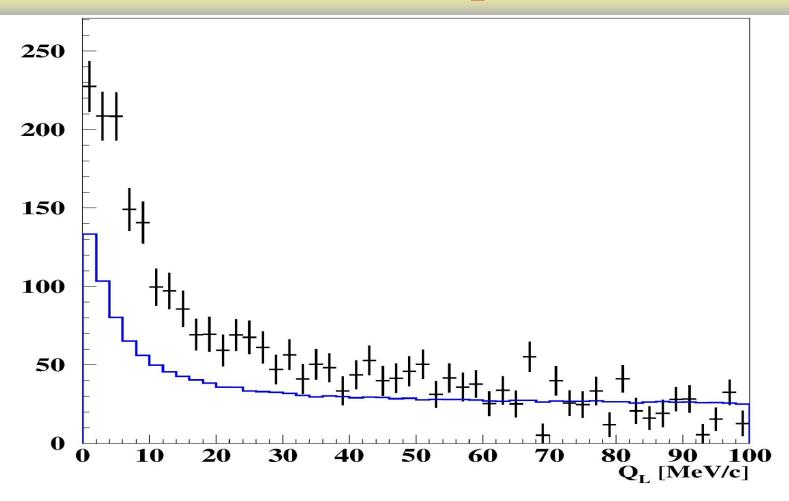
The K^+K^- production processes. a) point-like production and Coulomb interaction in the final state, b) point-like and non point-like pair generation with Coulomb and strong final state interaction.



Q distributions in the interval 0 - 30 MeV/c of K^+K^- (ALICE approach) of the subsamples 30%, 50% and 70% for the RUNs 2009 and 2010 after residual background subtraction. The red and the blue fitting curves were evaluated from the analysis of experimental distributions with residual background in Coulomb and Martin approaches respectively. It is seen that in this interval of Q the difference between these curves is absent and they describe "pure" experimental K^+K^- distribution well.

These experimental distributions allow to evaluate number of K^+K^- atoms generated simultaneously with the detected K^+K^- pairs.

p - p experimental Q_L distributions



The black experimental points show the Q_L distribution of the proton-antiproton pairs (preliminary data). The blue curve is the fit of experimental distribution in Q_L interval 50 MeV/c - 100 MeV/c. The blue curve describes the same experimental distribution of K^+K^- pairs. It is seen that for low Q_L values the Coulomb interaction in the final state for proton-antiproton pairs gives a significantly higher yield than for K^+K^- .

Thank you